Part 2 - EM and Monte Carlo methods explained via linear system identification

"it is our firm belief that an understanding of linear models is essential for understanding nonlinear ones"



Thomas Schön

Division of Automatic Control Linköping University Sweden

Thomas Schön

Part 2 - EM and Monte Carlo methods explained via linear system identification

AUTOMATIC CONTROL REGLERTEKNIK LINKÖPINGS UNIVERSITET



The aim - Part 2

The aim in part 2 is to introduce expectation maximisation (EM) and Markov chain Monte Carlo (MCMC).

This will be done by showing how simple linear system identification problems can be solved using these methods.

In part 4 we will then show how EM and MCMC can be used to solve more challenging nonlinear system identification problems.

In other words, we present the methods in this part and hint (there is still much more that remain to be discovered here) at their real potential for nonlinear system identification developed in Part 4.

Thomas Schön

Part 2 - EM and Monte Carlo methods explained via linear system identification

REGLERTEKNIK

Outline

1. Maximum likelihood modelling

- 2. Expectation maximisation (EM)
 - a) Introduction and derivation
 - b) Identifying LGSS models using EM
- 3. Bayesian modelling
- 4. The Monte Carlo idea
- 5. Markov chain Monte Carlo (MCMC)
 - a) Identifying LGSS models using the Gibbs sampler
 - b) The Metropolis Hastings sampler
 - c) The Gibbs sampler

Maximum Likelihood (ML) modeling

Maximum likelihood provides a systematic way of computing point **estimates** of the unknown parameters θ in a given model, by exploiting the information present in the measurements $\{y_t\}_{t=1}^T$ and the corresponding inputs $\{u_t\}_{t=1}^T$ (if present).

Computing ML estimates of the parameters in an SSM amounts to:

- 1. Model the obtained measurements y_1, \ldots, y_T as a realisation from stochastic variables $\mathbf{y}_1, \dots, \mathbf{y}_T$.
- 2. Assume $y_t \sim h_{\theta}(y_t \mid x_t)$ and $x_t \sim f_{\theta}(x_t \mid x_{t-1})$.
- 3. Assume that stochastic variables y_1, \ldots, y_T are conditionally iid.

Maximum Likelihood - Goal

5(51)

Maximum Likelihood - The likelihood function

6(51)

The **goal** in maximum likelihood is to find the θ that best describes the distribution from which the data comes from.

Alternatively this can be interpreted as finding the parameter θ that makes the available measurements as likely as possible.

Thomas Schön

Part 2 - EM and Monte Carlo methods explained via linear system identification

AUTOMATIC CONTROL REGLERTEKNIK LINKÖPINGS UNIVERSITET



Definition ((log-)likelihood function)

The likelihood function $L_{\theta}(y_{1:T})$ is the pdf of the measurements $\mathbf{y}_{1:T}$, with the values for the obtained measurements $y_{1:T}$ inserted,

$$L_{\theta}(y_{1:T}) \triangleq p_{\theta}(\mathbf{y}_{1:T} = y_{1:T})$$

and

$$\ell_{\theta}(y_{1:T}) = \log L_{\theta}(y_{1:T})$$

is referred to as the log-likelihood.

Thomas Schön

Part 2 - EM and Monte Carlo methods explained via linear system identification



Latent Variables - Example

7(51)

A **latent variable** is a variable that is not directly observed. Other common names are hidden variables, unobserved variables or missing data.

The latent variables in an SSM

$$x_{t+1} \sim f_{\theta}(x_{t+1} \mid x_t),$$

$$y_t \sim h_{\theta}(x_{t+1} \mid x_t),$$

are given by the unknown states, i.e., $Z = x_{1:T}$.

Expectation Maximization (EM) - Strategy and Idea 8(51)

The strategy underlying the EM algorithm is to separate the original ML problem into **two linked problems**, each of which is hopefully easier to solve than the original problem.

This separation is accomplished by exploiting the **structure** inherent in the probabilistic model.

The **key idea** is to consider the joint log-likelihood function of both the observed variables $Y \triangleq y_{1:T}$ and the latent variables Z,

$$\ell_{\theta}(Z, Y) = \log p_{\theta}(Z, Y).$$

Expectation Maximization (EM) – The algorithm

9(51

Algorithm 1 Expectation Maximization (EM)

- 1. **Initialise:** Set i = 1 and choose an initial θ^1 .
- 2. While not converged do:
- (a) Expectation (E) step: Compute

$$Q(\theta, \theta^{i}) = E_{\theta^{i}} \left[\log p_{\theta}(Z, Y) \mid Y \right] = \int \log p_{\theta}(Z, Y) p_{\theta^{i}}(Z \mid Y) dZ$$

(b) Maximization (M) step: Compute

$$\theta^{i+1} = \underset{\theta \in \Theta}{\operatorname{arg\,max}} \ \mathcal{Q}(\theta, \theta^i)$$

(c) $i \leftarrow i + 1$

Thomas Schön

Part 2 - EM and Monte Carlo methods explained via linear system identification

AUTOMATIC CONTROL REGLERTEKNIK LINKÖPINGS UNIVERSITET



Consider the following scalar LGSS model

$$x_{t+1} = \frac{\theta}{\theta} x_t + v_t, y_t = \frac{1}{2} x_t + e_t,$$

$$\begin{pmatrix} v_t \\ e_t \end{pmatrix} \sim \mathcal{N} \left(\begin{pmatrix} 0 \\ 0 \end{pmatrix}, \begin{pmatrix} 0.1 & 0 \\ 0 & 0.1 \end{pmatrix} \right).$$

For simplicity, let the initial state be fully known, $x_1 = 0$. Finally, the true parameter value for θ is given by $\theta^* = 0.9$.

The identification problem is now to determine the parameter θ on the basis of the observations $Y = \{y_1, \ldots, y_T\}$ and the above model, using the EM algorithm.

The latent variables Z are given by the states

$$Z=X\triangleq\{x_1,\ldots,x_{T+1}\}.$$

Thomas Schön

Part 2 - EM and Monte Carlo methods explained via linear system identification



EM Example – LGSS identification

11(51)

The expectation (E) step:

$$\mathcal{Q}(\theta, \theta^i) \triangleq \mathbf{E}_{\theta^i} \left\{ \log p_{\theta}(X, Y) \mid Y \right\} = \int \log p_{\theta}(X, Y) p_{\theta^i}(X \mid Y) dX.$$

Let us start investigating $p_{\theta}(X, Y)$.

$$p_{\theta}(X,Y) = p_{\theta}(x_{T+1}, X_T, y_T, Y_{T-1})$$

= $p_{\theta}(x_{T+1}, y_T \mid X_T, Y_{T-1})p_{\theta}(X_T, Y_{T-1}),$

According to the Markov property we have

$$p_{\theta}(x_{T+1}, y_T \mid X_T, Y_{T-1}) = p_{\theta}(x_{T+1}, y_T \mid x_T),$$

resulting in

$$p_{\theta}(X,Y) = p_{\theta}(x_{T+1}, y_T \mid x_T) p_{\theta}(X_T, Y_{T-1}).$$

EM Example – LGSS identification

2(51)

Repeated use of the above ideas straightforwardly yields

$$p_{\theta}(X,Y) = p_{\theta}(x_1) \prod_{t=1}^{T} p_{\theta}(x_{t+1}, y_t \mid x_t).$$

According to the model, we have

$$p_{\theta}\left(\begin{pmatrix} x_{t+1} \\ y_t \end{pmatrix} \mid x_t \right) = \mathcal{N}\left(\begin{pmatrix} x_{t+1} \\ y_t \end{pmatrix}; \begin{pmatrix} \theta \\ 1/2 \end{pmatrix} x_t, \begin{pmatrix} 0.1 & 0 \\ 0 & 0.1 \end{pmatrix} \right).$$

EM Example – LGSS identification

The resulting Q-function is

$$\mathcal{Q}(\theta, \theta^i) \propto -\mathbf{E}_{\theta^i} \left\{ \sum_{t=1}^T x_t^2 \mid Y \right\} \theta^2 + 2\mathbf{E}_{\theta^i} \left\{ \sum_{t=1}^{T-1} x_t x_{t+1} \mid Y \right\} \theta$$
$$= -\varphi^i \theta^2 + 2\psi^i \theta,$$

where we have defined

$$arphi^i riangleq \sum_{t=1}^T \mathbf{E}_{ heta^i} \left\{ x_t^2 \mid Y
ight\}, \qquad \psi^i riangleq \sum_{t=1}^{T-1} \mathbf{E}_{ heta^i} \left\{ x_t x_{t+1} \mid Y
ight\}.$$

There exists explicit expressions (linear state smoothing problem) for these expected values (see the lecture notes for details).

Thomas Schön

Part 2 - EM and Monte Carlo methods explained via linear system identification

REGLERTEKNIK LINKÖPINGS UNIVERSITET



The maximization (M) step:

$$\theta^{i+1} = \underset{\theta}{\operatorname{arg\,max}} \ \mathcal{Q}(\theta, \theta^i).$$

Hence, the M step simply amounts to solving the following quadratic problem.

$$\theta^{i+1} = \underset{\theta}{\operatorname{arg\,max}} - \varphi^i \theta^2 + 2\psi^i \theta,$$

which results in

$$\theta^{i+1} = \frac{\psi^i}{\varphi^i}.$$

Thomas Schön

Part 2 - EM and Monte Carlo methods explained via linear system identification

EM Example – LGSS identification

Different number of samples T used.

■ Initialize the parameter at $\theta^1 = 0.1$.



EM Example – LGSS identification

15(51)

Algorithm 2 EM for LGSS

- 1. **Initialise:** Set i=1 and initialise $\theta^1=0.1$ and $\theta^0=0.6$.
- 2. While $|\ell_{\theta^i}(Y) \ell_{\theta^{i-1}}(Y)| \ge 10^{-6}$ do:
- (a) Expectation (E) step: Compute

$$\varphi^i = \sum_{t=1}^T \mathbf{E}_{\theta^i} \left\{ x_t^2 \mid Y
ight\}, \qquad \psi^i = \sum_{t=1}^T \mathbf{E}_{\theta^i} \left\{ x_t x_{t+1} \mid Y
ight\}.$$

(b) Maximization (M) step: Find the next iterate according to

$$\theta^{i+1} = \frac{\psi^i}{\varphi^i}.$$

(c)
$$i \leftarrow i + 1$$

AUTOMATIC CONTROL REGLERTEKNIK LINKÖPINGS LINIVERSITET

100 200 500 1000 2000 5000 10000 0.8716 0.8852 0.8952 0.8978 0.8996 0.8998 0.8988

■ Monte Carlo studies, each using 1000 realisations of data.

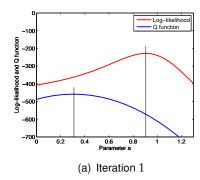
No surprise, since ML is asymptotically efficient.

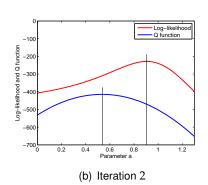
Part 2 - EM and Monte Carlo methods explained via linear system identification

Thomas Schön Part 2 - EM and Monte Carlo methods explained via linear system identification

EM Example – LGSS identification

17(51





Thomas Schön

Thomas Schön

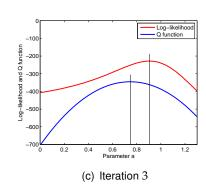
Part 2 - EM and Monte Carlo methods explained via linear system identification

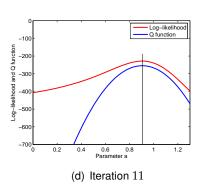
AUTOMATIC CONTROL REGLERTEKNIK LINKÖPINGS UNIVERSITET



EM Example – LGSS identification

18(51)





Thomas Schön

Part 2 - EM and Monte Carlo methods explained via linear system identification

AUTOMATIC CONTROL REGLERTEKNIK LINKÖPINGS UNIVERSITET

EM – Fully parameterised LGSS model

19(51)

Consider a fully parameterised LGSS model

$$\underbrace{\begin{pmatrix} x_{t+1} \\ y_t \end{pmatrix}}_{\tilde{c}_t} = \underbrace{\begin{pmatrix} A & B \\ C & D \end{pmatrix}}_{\Gamma} \underbrace{\begin{pmatrix} x_t \\ u_t \end{pmatrix}}_{z_t} + \begin{pmatrix} v_t \\ e_t \end{pmatrix}, \quad \begin{pmatrix} v_t \\ e_t \end{pmatrix} \sim \mathcal{N}\left(\begin{pmatrix} 0 \\ 0 \end{pmatrix}, \underbrace{\begin{pmatrix} Q & S \\ S^\mathsf{T} & R \end{pmatrix}}_{\Pi}\right),$$

or more compactly, $\xi_t \mid x_t \sim \mathcal{N}\left(\xi_t \mid \Gamma z_t, \Pi\right)$.

The initial state x_1 distributed according to $\mathcal{N}(x_1 \mid \mu, P_1)$. The parameters to be identified are (using set notation)

$$\theta = \{\Gamma, \mu, \Pi, P_1\}.$$

Follow exactly the same strategy used in previous example (see lecture notes for details).

Bayesian modeling

20(51)

The **goal** in Bayesian modeling is to compute the posterior $p(\underbrace{\theta, x_{1:T}}_{\triangleq_n} \mid y_{1:T}) = p(\eta \mid y_{1:T})$ (or one of its marginals).

Bayesian modeling amounts to

- 1. Find an expression for the likelihood $p(y_{1:T} \mid \eta)$.
- 2. Assign priors $p(\eta)$ to all unknown stochastic variables η present in the model.
- 3. Determine the posterior distribution $p(\eta \mid y_{1:T})$.

Posterior predictive distribution

21(51)

In many applications we are not directly interested in the values of the parameters θ . Instead we are interested (for example) in being able to make predictions.

The posterior predictive distribution $p(y_{T+1} \mid y_{1:T})$ is found by marginalising $p(y_{T+1}, \eta_p \mid y_{1:T})$ w.r.t. $\eta_p \triangleq \{\eta, x_{T+1}\} = \{\theta, x_{1:T+1}\}$,

$$p(y_{T+1} \mid y_{1:T}) = \int p(y_{T+1}, \eta_{p} \mid y_{1:T}) d\eta_{p}$$

$$= \int h(y_{T+1} \mid x_{T+1}, \theta) p(\eta_{p} \mid y_{1:T}) d\eta_{p},$$

where

$$p(\eta_{\mathsf{p}} \mid y_{1:T}) = f(x_{T+1} \mid x_T, \theta) p(\eta \mid y_{1:T}).$$

Thomas Schön

Thomas Schön

Part 2 - EM and Monte Carlo methods explained via linear system identification

AUTOMATIC CONTROL REGLERTEKNIK LINKÖPINGS UNIVERSITET



Let us consider the following scalar LGSS model

$$x_{t+1} = \theta_1 x_t + 0.5 u_t + v_t,$$
 $v_t \sim \mathcal{N}(0, \theta_2),$ $y_t = 0.5 x_t + e_t,$ $e_t \sim \mathcal{N}(0, 0.1).$

The input sequence generated as $u_t \sim \mathcal{N}(0, 0.1)$ is assumed known.

(Unrealistic) assumption: the states $x_{1:T+1}$ are available.

Task: Find the posterior distribution for the unknown parameters in the above LGSS model.

$$p(\theta_1, \theta_2 \mid \mathcal{D}) = p(\theta \mid \mathcal{D}),$$

where $\mathcal{D} = \{y_{1:T}, x_{1:T+1}\}.$

Thomas Schön

Part 2 - EM and Monte Carlo methods explained via linear system identification



Bayesian modeling (again)

23(51)

Recall that Bayesian modeling amounts to,

- 1. Find an expression for the likelihood $p(\mathcal{D} \mid \theta)$.
- 2. Assign priors $p(\theta)$ to all unknown stochastic variables θ present in the model.
- 3. Determine the posterior distribution $p(\theta \mid \mathcal{D})$.

The **aim** is to write the likelihood $p(\mathcal{D} \mid \theta)$ in such a way that we can easily assign a prior to θ that has the same functional form (w.r.t. θ) as the likelihood.

Likelihood computations, continued (I/II)

24(51)

$$p(\mathcal{D} \mid \theta) \propto \cdots \propto \frac{\theta_2^{-\frac{T-1}{2}}}{2} \exp\left(-\frac{\varphi}{2\theta_2}\right) \frac{1}{\sqrt{\theta_2}} \exp\left(-\frac{\sigma}{2\theta_2}\left(\theta_1^2 - 2\frac{\gamma}{\sigma}\theta_1\right)\right)$$

where we have defined

$$\sigma \triangleq \sum_{t=1}^{T} x_t^2,$$

$$\gamma \triangleq \sum_{t=1}^{T} (x_{t+1}x_t - 0.5x_tu_t),$$

$$\varphi \triangleq \sum_{t=1}^{T} (x_{t+1}^2 + 0.25u_t^2 - x_{t+1}u_t).$$

Question: guided by this, how do we chose the prior $p(\theta)$ to have the same functional form as $p(\mathcal{D} \mid \theta)$?

Thomas Schön

Completing the squares results in

$$p(\mathcal{D} \mid \theta) \propto \underbrace{\frac{1}{\sqrt{\theta_{2}/\sigma}} \exp\left(-\frac{1}{2\theta_{2}/\sigma} \left(\theta_{1} - \frac{\gamma}{\sigma}\right)^{2}\right)}_{\propto \mathcal{N}\left(\theta_{1} \mid \frac{\gamma}{\sigma}, \frac{1}{\sigma}\theta_{2}\right)} \times \underbrace{\theta_{2}^{-\frac{T-1}{2}} \exp\left(-\frac{1}{\theta_{2}} \left(\frac{\varphi}{2} - \frac{\gamma^{2}}{2\sigma}\right)\right)}_{\propto \mathcal{IG}\left(\theta_{2} \mid \frac{T-3}{\sigma}, \frac{\varphi}{2} - \frac{\gamma^{2}}{2\sigma}\right)} \times \mathcal{N}\left(\theta_{1} \mid \frac{\gamma}{\sigma}, \frac{1}{\sigma}\theta_{2}\right) \mathcal{IG}\left(\theta_{2} \mid \frac{T-3}{2}, \frac{\varphi}{2} - \frac{\gamma^{2}}{2\sigma}\right)$$

Thomas Schön

Part 2 - EM and Monte Carlo methods explained via linear system identification

REGLERTEKNIK LINKÖPINGS UNIVERSITET



The inverse gamma distribution is defined on the positive real line and it is characterised by the so called shape parameter a and the scale parameter b,

$$x \sim \mathcal{IG}(a,b), \quad a > 0, b > 0,$$

and the pdf is given by

$$\mathcal{IG}\left(\mathbf{x}\mid a,b\right) = \frac{b^{a}}{\Gamma(a)}\mathbf{x}^{-(a+1)}\exp\left(-\frac{b}{\mathbf{x}}\right), \qquad x > 0,$$

where $\Gamma(a)$ is the gamma function, i.e., $\Gamma(a) = \int_0^\infty t^{a-1} e^{-t} dt$.

Thomas Schön

Part 2 - EM and Monte Carlo methods explained via linear system identification



Assign prior and compute posterior

27(51)

Our strategy dictates that we should choose the prior such that it has the same functional form as the likelihood $p(\mathcal{D} \mid \theta)$, i.e., normal inverse gamma,

$$p(\theta_1, \theta_2) = p(\theta_1 \mid \theta_2) p(\theta_2) = \mathcal{N} (\theta_1 \mid m, c\theta_2) \mathcal{IG} (\theta_2 \mid a, b)$$

= $\mathcal{NIG} (\theta_1, \theta_2 \mid m, c, a, b)$,

Compute the posterior

$$p(\theta \mid \mathcal{D}) \propto p(\mathcal{D} \mid \theta) p(\theta)$$

$$\propto \mathcal{NIG} \left(\theta_1, \theta_2 \mid \widetilde{m}, \widetilde{c}, \widetilde{a}, \widetilde{b} \right) \mathcal{NIG} \left(\theta_1, \theta_2 \mid m, c, a, b \right)$$

$$\propto \mathcal{NIG} \left(\theta_1, \theta_2 \mid m^*, c^*, a^*, b^* \right)$$

(see the lecture notes for details)

Conjugate priors

28(51)

The posterior distribution $p(\eta \mid \mathcal{D})$ and the prior distribution $p(\eta)$ are said to be **conjugate distributions** if they are both distributed according to the same distribution.

The prior is then referred to as the **conjugate prior** for the present likelihood $p(\mathcal{D} \mid \eta)$.

Put in slightly different words, if the posterior distribution and the prior distribution have the same functional form, the prior is said to be the conjugate prior for the underlying likelihood.

Monte Carlo methods

Thomas Schön

Thomas Schön

Part 2 - EM and Monte Carlo methods explained via linear system identification

REGLERTEKNIK LINKÖPINGS UNIVERSITET



Approximation methods

30(51)

Many of the models we are currently interested in do not allow for closed form expressions. We are forced to approximations. Broadly speaking there are two classes.

- 1. **Deterministic analytical approximations:** Either approximate the model or restrict the solution to belong to an analytically tractable form. Examples, variational Bayes (VB), expectation propagation (EP).
- 2. Stochastic approximations: Keep the model and approximate the solution without imposing any restrictions other than the computational resources available.

Analytical approximations of the model and/or the solution have been very common.

In this course we work with stochastic approximations.

Thomas Schön

Part 2 - EM and Monte Carlo methods explained via linear system identification



Monte Carlo methods

Monte Carlo methods provides computational solutions, where the obtained accuracy is only limited by our computational resources.

Monte Carlo methods respects the model and the general solution. The approximation does not impose any restricting assumptions on the model or the solution.

The Monte Carlo idea

The integral

$$I(g(z)) \triangleq \mathrm{E}_{t(z)}\left[g(z)\right] = \int_{\mathcal{Z}} g(z)t(z)\mathrm{d}z.$$

is approximated by

$$\widehat{I}_M(g(z)) = \frac{1}{M} \sum_{i=1}^M g(z^i).$$

The strong law of large numbers tells us that

$$\widehat{I}_M(g(z)) \xrightarrow{\text{a.s.}} I(g(z)), \qquad M \to \infty,$$

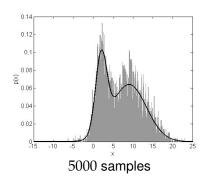
and the central limit theorem state that

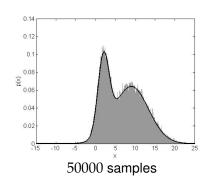
$$\frac{\sqrt{M}\left(\widehat{I}_{M}(g(z))-I(g(z))\right)}{\sigma_{g}}\overset{\mathrm{d}}{\longrightarrow}\mathcal{N}\left(0,1\right),\qquad M\rightarrow\infty.$$

The Monte Carlo idea - illustration

33(51

$$\pi(z) = 0.3\mathcal{N}(z \mid 2, 2) + 0.7\mathcal{N}(z \mid 9, 19)$$





Obvious problem: In general we are **not** able to directly sample from the density we are interested in.

Thomas Schön

Part 2 - EM and Monte Carlo methods explained via linear system identification

AUTOMATIC CONTROL REGLERTEKNIK LINKÖPINGS UNIVERSITET



Background: Representing an LGSS model (I/II)

An LGSS model is defined by

$$x_{t+1} = Ax_t + Bu_t + v_t,$$

$$y_t = Cx_t + Du_t + e_t,$$

where

$$\begin{pmatrix} x_1 \\ v_t \\ e_t \end{pmatrix} \sim \mathcal{N} \left(\begin{pmatrix} \mu \\ 0 \\ 0 \end{pmatrix}, \begin{pmatrix} P_1 & 0 & 0 \\ 0 & Q & S \\ 0 & S^\mathsf{T} & R \end{pmatrix} \right).$$

which equivalently can be written as

$$\begin{pmatrix} x_{t+1} \\ y_t \end{pmatrix} \mid x_t \sim \mathcal{N} \left(\begin{pmatrix} x_{t+1} \\ y_t \end{pmatrix} \mid \begin{pmatrix} A & B \\ C & D \end{pmatrix} \begin{pmatrix} x_t \\ u_t \end{pmatrix}, \begin{pmatrix} Q & S \\ S^{\mathsf{T}} & R \end{pmatrix} \right)$$
$$x_1 \sim \mathcal{N} \left(x_1 \mid \mu, P_1 \right)$$

Thomas Schön

Part 2 - EM and Monte Carlo methods explained via linear system identification



OL IIK ET

Background: Representing an LGSS model (II/II) 35(51)

Introducing the following notation

$$\xi_t \triangleq \begin{pmatrix} x_{t+1} \\ y_t \end{pmatrix}, \qquad z_t \triangleq \begin{pmatrix} x_t \\ u_t \end{pmatrix}, \qquad \Gamma \triangleq \begin{pmatrix} A & B \\ C & D \end{pmatrix}, \qquad \Pi \triangleq \begin{pmatrix} Q & S \\ S^\mathsf{T} & R \end{pmatrix}$$

allows us to write the LGSS model more compactly,

$$\xi_t \mid x_t \sim \mathcal{N}\left(\xi_t \mid \Gamma z_t, \Pi\right), \qquad \qquad \xi_t = \Gamma z_t + w_t, \qquad w_t \sim \mathcal{N}\left(0, \Pi\right), \\ x_1 \sim \mathcal{N}\left(x_1 \mid \mu, P_1\right). \qquad \qquad x_1 \sim \mathcal{N}\left(x_1 \mid \mu, P_1\right).$$

The parameters are defined as (using set notation)

$$\theta = \{\Gamma, \Pi, \mu, P_1\}.$$

Problem formulation and solution idea

86(51)

Task: Identify the LGSS model by computing $p(\theta \mid Y)$ when $\theta = \{\Gamma, \Pi\}$ and $Y \triangleq y_{1:T}$ (for simplicity, we assume that the initial state is known)

Let us consider the expanded task, where we are trying to compute $p(\theta, X \mid Y)$, with $X \triangleq x_{1:T+1}$. Note that $p(\theta \mid Y)$ is a marginal of $p(\theta, X \mid Y)$.

Solution idea: Obtain samples θ^k , X^k from the posterior pdf by iterating the following two steps

1. Given θ^k , generate a sample from the state trajectory

$$X^k \sim p(X \mid Y, \theta^k).$$

2. Then, given X^k generate a sample θ^{k+1}

$$\theta^{k+1} \sim p(\theta \mid X^k, Y)$$

Definition – Matrix Normal random matrix

37(51)

The matrix valued normal distribution is a generalisation of the vector valued normal distribution.

Definition (Matrix normal distribution)

The random matrix $X \in \mathbb{R}^{d \times m}$ has a matrix normal distribution with mean matrix $M \in \mathbb{R}^{d \times m}$ and covariance matrix $\Lambda^{-1} \otimes \Sigma$, where $\Lambda^{-1} \succ 0 \in \mathbb{R}^{m \times m}$ and $\Sigma \succ 0 \in \mathbb{R}^{d \times d}$ if

$$\operatorname{Vec}\left(X\right) \sim \mathcal{N}\left(X \mid \operatorname{Vec}\left(M\right), \Lambda^{-1} \otimes \Sigma\right).$$

The pdf is given by

$$\mathcal{MN}\left(X\mid M, \Lambda, \Sigma\right) = \frac{\left|\Lambda\right|^{d/2}}{\left(2\pi\right)^{dm/2}\left|\Sigma\right|^{m/2}} \exp\left(-\frac{1}{2}\operatorname{Tr}\left((X-M)^{\mathsf{T}}\Sigma^{-1}(X-M)\Lambda\right)\right)$$

Thomas Schön

Part 2 - EM and Monte Carlo methods explained via linear system identification

REGLERTEKNIK LINKÖPINGS UNIVERSITET



Sampling the parameters

38(51)

The first step of the Bayesian principle is done and the likelihood is

$$p(\mathcal{D} \mid \Gamma, \Pi) = \mathcal{M} \mathcal{N} (\Xi \mid \Gamma Z, I, \Pi)$$

The second step is to decide on a suitable prior. We will be pragmatic and make use of a conjugate prior, the matrix normal inverse **Wishart** (\mathcal{MNIW}) prior (the generalisation of the \mathcal{NIG} prior).

It is a hierarchical prior that makes use of the fact that $p(\Gamma, \Pi) = p(\Gamma \mid \Pi)p(\Pi)$ and places an $\mathcal{M}\mathcal{N}$ prior on Γ conditioned on Π and an \mathcal{IW} prior on Π .

(See lecture notes for detailed derivations of the \mathcal{MNIW} posterior distribution.)

Thomas Schön

Part 2 - EM and Monte Carlo methods explained via linear system identification



LGSS example (I/II)

39(51)

1. Given θ^k , generate a sample from the state trajectory

$$X^k \sim p(X \mid Y, \theta^k).$$

2. Then, given X^k generate a sample θ^{k+1}

$$\theta^{k+1} \sim p(\theta \mid X^k, Y)$$

Let us now try this solution using T = 3000 samples from

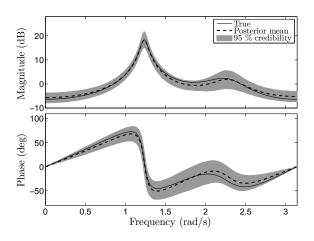
$$x_{t+1} = \begin{pmatrix} 0.37 & 0.89 & 0.52 & 0.56 \\ 1 & 0 & 0 & 0 \\ 0 & 1 & 0 & 0 \\ 0 & 0 & 1 & 0 \end{pmatrix} x_t + w_t, \quad w_t \sim \mathcal{N}(0, 0.05I_4),$$

$$y_t = \begin{pmatrix} 1 & 0.1 & -0.49 & 0.01 \end{pmatrix} x_t + e_t, \qquad e_t \sim \mathcal{N}(0, 0.01).$$

AUTOMATIC CONTROL REGLERTEKNIK LINKÖPINGS UNIVERSITET

LGSS example (II/II)

Initialize using a subspace algorithm. Run the loop 10000 times.



Part 2 - EM and Monte Carlo methods explained via linear system identification

AUTOMATIC CONTROL

LGSS identification – Gibbs sampler

41(51

So far, only pragmatic, but it seems to work! This results in many questions, for example,

- 1. Was this just luck?
- 2. Does it always work?
- 3. Can we prove that it will always work?

It is a so called **Gibbs sampler** that provably converge to the target distribution!!

This can be used to answer some challenging questions, for more details see (and its references)

Adrian Wills, Thomas B. Schön, Fredrik Lindsten and Brett Ninness, **Estimation of Linear Systems using a Gibbs Sampler** *Proceedings of the 16th IFAC Symposium on System Identification (SYSID)*, Brussels, Belgium, July 2012.

Thomas Schön

Part 2 - EM and Monte Carlo methods explained via linear system identification

AUTOMATIC CONTROL REGLERTEKNIK LINKÖPINGS UNIVERSITET



What's the point with the AR(1) example? (I/II)

42(51)

Task: How do we generate samples from the stationary distribution $\pi^s(x) = \mathcal{N}\left(x \mid 0, \frac{q}{1-a^2}\right)$? Put in other words, the target distribution $\pi(x)$ is given by the stationary distribution $\pi^s(x)$, i.e., $\pi(x) = \pi^s(x)$.

Two solutions for this problem:

- 1. Simulate sufficiently many samples from the Markov chain and discard the initial samples. The remaining samples will then be approximately distributed according to the target distribution (we just proved that x^t is distributed according to $\pi(x)$ for a large enough t).
- 2. We proved that the stationary distribution is Gaussian. Generate samples directly from this distribution.

Clearly a somewhat contrived example (obviously solution 2 is preferred) **but**, solution 1 is a simple illustration of the strategy underlying all MCMC methods.

Thomas Schön

Part 2 - EM and Monte Carlo methods explained via linear system identification



What's the point with the AR(1) example? (II/II)

43(51)

In the example, the Markov chain was fully specified and it was possible to explicitly compute the stationary distribution.

We are of course interested in the **reverse** situation, where we want to generate samples from a (typically rather complicated) target distribution $\pi(z)$.

The task is now to find a transition kernel such that the resulting Markov chain has the target distribution $\pi(z)$ as its stationary distribution.

This can be done in many different ways and **constructive strategies** for doing this are provided by the Gibbs sampler and the Metropolis Hastings sampler.

Metropolis Hastings (MH) sampler

14(51)

The Metropolis Hastings (MH) sampler provides a **constructive way** of producing a Markov chain that can be used to obtain samples approximately distributed according to the target distribution.

More pragmatically speaking, the MH sampler generates samples $\{z^i\}_{i=1}^M$ which can for example be used to approximately compute integrals.

Metropolis Hastings (MH) sampler – Intuition

45(51)

The basic idea underlying the Metropolis Hastings sampler is surprisingly simple.

Starting from an initial state of the Markov chain z^1 , a new candidate sample z' is generated using a **proposal distribution** $q(z' \mid z^1)$.

This proposed sample z' is then accepted with a certain probability, the so called acceptance probability

$$a(z',z^i) = \min\left(1, \frac{\pi(z')q(z^i \mid z')}{\pi(z^i)q(z' \mid z^i)}\right).$$

If the sample is accepted, the new state of the Markov chain is set to the proposed sample $z^2 = z'$, otherwise it is simply set to the previous value, $z^2 = z^1$.

Thomas Schön

Part 2 - EM and Monte Carlo methods explained via linear system identification

REGLERTEKNIK LINKÖPINGS UNIVERSITET



Metropolis Hastings (MH) sampler - Algorithm

Algorithm 3 Metropolis Hastings (MH) sampler

- 1. **Initialise:** Set the initial state of the Markov chain z^1 .
- 2. For i=1 to M, iterate:
- a. Sample $z' \sim q(z \mid z^i)$.
- b. Sample $u \sim \mathcal{U}[0,1]$.
- c. Compute the acceptance probability

$$a(z',z^i) = \min\left(1,\alpha(z',z^i)\right), \quad \text{where} \quad \alpha(z',z^i) = \frac{\pi(z')q(z^i\mid z')}{\pi(z^i)q(z'\mid z^i)}$$

d. Set the next state z^{i+1} of the Markov chain according to

$$z^{i+1} = \begin{cases} z' & u \le a(z', z^i) \\ z^i & \text{otherwise} \end{cases}$$

Thomas Schön

Part 2 - EM and Monte Carlo methods explained via linear system identification



Metropolis Hastings (MH) sampler

47(51)

Note that the MH sampler only requires two things,

- 1. It requires the definition of a proposal distribution $q(\cdot \mid \cdot)$ that can be used to generate candidate samples.
- 2. It must be possible to point-wise evaluate the target distribution up to a possibly unknown normalization factor.

Point-wise evaluation of the target density $\pi(\theta)$ for a specific $\theta = \bar{\theta}$

$$\pi(\bar{\theta}) = p(\bar{\theta} \mid y_{1:T}) = \frac{p(y_{1:T} \mid \bar{\theta})p(\bar{\theta})}{p(y_{1:T})}.$$

Example – MH sampler for LGSS identification

48(51)

Consider the following LGSS model

$$x_{t+1} = \theta x_t + 0.5u_t + v_t,$$
 $v_t \sim \mathcal{N}(0, 0.1),$ $y_t = 0.5x_t + e_t,$ $e_t \sim \mathcal{N}(0, 0.1),$ $p(\theta) = \mathcal{U}[-1, 1],$

where the input sequence $u_t \sim \mathcal{N}(0, 0.1)$ is assumed to be known.

Task: set up an MH sampler targeting $p(\theta \mid y_{1:T})$. In other words, simulate a Markov chain with $p(\theta \mid y_{1:T})$ as its stationary distribution.

The first task it to decide on a proposal distribution, let us use a so called random walk proposal,

$$\theta' = \theta^i + v_i, \quad v_i \sim \mathcal{N}(0, q),$$

or put in other words, $q(\theta' \mid \theta^i) = \mathcal{N}(\theta' \mid \theta^i, q)$.

Example – MH sampler for LGSS identification

49(51)

The second task is to find an expression for the acceptance probability, which boils down to computing

$$\alpha(\theta', \theta^i) = \frac{\pi(\theta')q(\theta^i \mid \theta')}{\pi(\theta^i)q(\theta' \mid \theta^i)} = \frac{\pi(\theta')}{\pi(\theta^i)} = \frac{p(\theta' \mid y_{1:T})}{p(\theta^i \mid y_{1:T})},$$

The resulting expression for the acceptance probability is

$$\alpha(\theta', \theta^i) = \frac{p(y_{1:T} \mid \theta')p(\theta')}{p(y_{1:T} \mid \theta^i)p(\theta^i)} = \frac{p(\theta')}{p(\theta^i)} \prod_{t=1}^{T} \frac{p(y_t \mid y_{1:t-1}, \theta')}{p(y_t \mid y_{1:t-1}, \theta^i)},$$

where the required one step prediction densities are straightforwardly provided by the KF according to

$$p(y_t \mid y_{1:t-1}, \bar{\theta}) = \mathcal{N}\left(y_t \mid 0.5\hat{x}_{t|t-1}(\bar{\theta}), 0.5^2 P_{t|t-1}(\bar{\theta}) + 0.1\right),$$

where $\bar{\theta}$ is used as a placeholder for θ' or θ^i , respectively.

Thomas Schön

Part 2 - EM and Monte Carlo methods explained via linear system identification

AUTOMATIC CONTROL REGLERTEKNIK LINKÖPINGS UNIVERSITET



Gibbs sampler

Algorithm 4 Gibbs sampler (GS)

- 1. **Initialise:** Set the initial state $z^1 = (z_1^1, z_2^1, \dots, z_K^1)$.
- 2. For i = 1 to M, iterate:
- 1. Draw $z_1^{i+1} \sim p(z_1 \mid z_2^i, \dots, z_{\nu}^i)$
- 2. Draw $z_2^{i+1} \sim p(z_2 \mid z_1^{i+1}, z_3^i, \dots, z_K^i)$

K. Draw
$$z_K^{i+1} \sim p(z_K \mid z_1^{i+1}, \dots, z_K^i)$$

See the lecture note for properties of the MH and the Gibbs samplers.

> AUTOMATIC CONTROL LINKÖPINGS LINIVERSITET

Gibbs sampler

50(51)

The Gibbs sampler is a particularly popular special case of the Metropolis Hastings sampler, applicable when the conditional distributions

$$\pi_l(z_l \mid z_{-l})$$

are tractable and easy to sample from. Here, z_{-1} denotes all the elements in z. but the l^{th} one.

Thomas Schön

Part 2 - EM and Monte Carlo methods explained via linear system identification



Draw
$$z_{i+1}^{i+1} \sim n(z_{V})$$

Draw
$$z_K^{i+1} \sim p(z_K \mid z_1^{i+1}, ..., z_K^i)$$