Learning nonlinear dynamical models using computational methods

- Strategies and a few concrete examples



Thomas B. Schön

Division of Automatic Control Linköping University Sweden

Joint work with (alphabetical order): **Michael I. Jordan** (UC Berkeley), **Fredrik Lindsten** (Linköping University), **Lennart Ljung** (Linköping University), **Brett Ninness** (University of Newcastle, Australia) and **Adrian Wills** (MRA, Newcastle, Australia).



A state space model (SSM) consists of a Markov process $\{x_t\}_{t\geq 1}$ and a measurement process $\{y_t\}_{t\geq 1}$, related according to

$$\begin{aligned} x_{t+1} \mid x_t \sim f_{\theta,t}(x_{t+1} \mid x_t, u_t), \\ y_t \mid x_t \sim h_{\theta,t}(y_t \mid x_t, u_t), \\ x_1 \sim \mu_{\theta}(x_1), \quad (\theta \sim p(\theta)). \end{aligned}$$

Learning problem: Find θ based on $\{u_{1:T}, y_{1:T}\}$.

We will study two different learning problems for finding static parameters θ in SSMs:

- 1. **Maximum likelihood:** Find the value for θ that maximises the likelihood function $p_{\theta}(y_{1:T})$.
- 2. **Bayesian:** Compute the posterior distribution $p(\theta \mid y_{1:T})$.



Problem formulation – ML learning (I/II)

The three steps of ML learning (applied to SSMs) are:

- 1. Model the obtained measurements y_1, \ldots, y_T as a realisation from the stochastic variables Y_1, \ldots, Y_T .
- 2. Assume $y_t \sim h_{\theta}(y_t \mid x_t, u_t)$ and $x_t \sim f_{\theta}(x_t \mid x_{t-1}, u_t)$.
- Assume that the stochastic variables Y₁,..., Y_T are conditionally iid.

ML amounts to solving,

$$\widehat{\theta}^{\mathsf{ML}} = \arg\max_{\theta} \log p_{\theta}(y_{1:T})$$

where the log-likelihood function is given by

$$\log p_{\theta}(y_{1:T}) = \sum_{t=1}^{T} \log p_{\theta}(y_t \mid y_{1:t-1})$$

Thomas B. Schön, *Learning nonlinear dynamical models using computational methods* Seminar at the University of Newcastle, Newcastle, Australia, October 12, 2012.



There are at least two challenges with the ML formulation:

- 1. The one-step prediction pdf $p_{\theta}(y_t \mid y_{1:t-1})$ has to be computed.
- 2. In solving the optimisation problem

$$\widehat{\theta}^{\mathsf{ML}} = \arg\max_{\theta} \log p_{\theta}(y_{1:T})$$

the derivatives $\frac{\partial}{\partial \theta} p_{\theta}(y_t \mid y_{1:t-1})$ are useful.



Bayesian model: θ is a random variable with a prior density $p(\theta)$.

The **goal** in Bayesian modeling is to compute the posterior $p(\underbrace{\theta, x_{1:T}}_{\triangleq \eta} | y_{1:T}) = p(\eta | y_{1:T})$ (or one of its marginals).

Bayesian modeling/learning amounts to:

- 1. Find an expression for the likelihood $p(y_{1:T} \mid \eta)$.
- 2. Assign priors $p(\eta)$ to all unknown stochastic variables η present in the model.
- 3. Determine the posterior distribution $p(\eta \mid y_{1:T})$.

The **key challenge** is that there is no closed form expression available for the posterior.



As an example we will study how to learn a Wiener model.

$$u_t \longrightarrow \mathcal{L} \xrightarrow{z_t} h(\cdot) \xrightarrow{e_t} y_t$$

A Wiener model is a linear dynamical model (*L*) followed by a static nonlinearity $(h(\cdot))$.

Learning problem: Find \mathcal{L} and $h(\cdot)$ based on $\{u_{1:T}, y_{1:T}\}$.

Thomas B. Schön, *Learning nonlinear dynamical models using computational methods* Seminar at the University of Newcastle, Newcastle, Australia, October 12, 2012.



Dynamics: Linear Gaussian state space (LGSS) model:

$$\begin{aligned} x_{t+1} &= \begin{pmatrix} A & B \end{pmatrix} \begin{pmatrix} x_t \\ u_t \end{pmatrix} + v_t, \qquad v_t \sim \mathcal{N}(0, \mathbf{Q}), \\ z_t &= \mathbf{C} x_t. \end{aligned}$$

Measurements: Static nonlinearity:

- Parametric: $y_t = h(z_t, \beta) + e_t$, $e_t \sim \mathcal{N}(0, \mathbf{R})$.
- Non-parametric: $y_t = h(z_t) + e_t$, $e_t \sim \mathcal{N}(0, \mathbb{R})$.

Thomas B. Schön, *Learning nonlinear dynamical models using computational methods* Seminar at the University of Newcastle, Newcastle, Australia, October 12, 2012.



Most of the existing work deals with special cases of the general problem. Typical restrictions imposed are:

- The nonlinearity $h(\cdot)$ is assumed to be invertible.
- The measurement noise e_t is absent.
- The LGSS model is deterministic (v_t is absent).
- The LGSS model is stochastic, but v_t is assumed white.

In the models and solutions provided here we do **not** have to make any of these assumptions.



Presents solutions to the two problems just formulated. These solutions are illustrated using the special case of the Wiener model.

- 1. Solving the ML problem
 - · Expectation maximisation combined with a particle smoother
 - Example blind learning of a Wiener model.
- 2. Solving the Bayesian problem
 - Markov chain Monte Carlo (MCMC) combined with a particle filter/smoother
 - Examples learning two semiparametric Wiener models
- 3. Conclusions



The strategy underlying the EM algorithm is to separate the original ML problem into **two closely linked subproblems**, each of which is hopefully more tractable than the original problem.

This separation is accomplished by exploiting the **structure** inherent in the probabilistic model.

The **key idea** is to consider the joint log-likelihood function of both the observed variables $y_{1:T}$ and the latent variables $Z \triangleq \{x_1, \ldots, x_T\}$,

$$\ell_{\theta}(x_{1:T}, y_{1:T}) = \log p_{\theta}(x_{1:T}, y_{1:T}).$$



Algorithm 1 Expectation Maximization (EM)

- 1. **Initialise:** Set i = 1 and choose an initial θ^1 .
- 2. While not converged do:
 - (a) Expectation (E) step: Compute

$$\mathcal{Q}(\theta, \theta^{i}) = \mathcal{E}_{\theta^{i}} \left[\log p_{\theta}(x_{1:T}, y_{1:T}) \mid y_{1:T} \right]$$

= $\int \log p_{\theta}(x_{1:T}, y_{1:T}) p_{\theta^{i}}(x_{1:T} \mid y_{1:T}) dx_{1:T}$

(b) Maximization (M) step: Compute

$$\theta^{i+1} = \operatorname*{arg\,max}_{\theta \in \Theta} \, \mathcal{Q}(\theta, \theta^i)$$

(c) $i \leftarrow i+1$



12(36)

In computing the Q-function

$$\begin{aligned} \mathcal{Q}(\theta, \theta^{i}) &= \mathrm{E}_{\theta^{i}} \left[\log p_{\theta}(x_{1:T}, y_{1:T}) \mid y_{1:T} \right] \\ &= \int \log p_{\theta}(x_{1:T}, y_{1:T}) p_{\theta^{i}}(x_{1:T} \mid y_{1:T}) \mathrm{d}x_{1:T}, \end{aligned}$$

we start by noting that

$$log p_{\theta}(x_{1:T}, y_{1:T}) = log p_{\theta}(y_{1:T} \mid x_{1:T}) + log p_{\theta}(x_{1:T})$$

= log p_{\theta}(x_1) + $\sum_{t=1}^{T-1} log p_{\theta}(x_{t+1} \mid x_t) + \sum_{t=1}^{T} log p_{\theta}(y_t \mid x_t)$



Approximating the Q-function (I/III)

This results in the following expression for the $\mathcal Q\text{-function}$

$$\mathcal{Q}(\theta,\theta_k)=I_1+I_2+I_3,$$

where

$$\begin{split} I_{1} &= \int \log p_{\theta}(x_{1}) p_{\theta_{k}}(x_{1} \mid y_{1:N}) dx_{1}, \\ I_{2} &= \sum_{t=1}^{T-1} \int \int \log p_{\theta}(x_{t+1} \mid x_{t}) p_{\theta_{k}}(x_{t+1}, x_{t} \mid y_{1:N}) dx_{t} dx_{t+1}, \\ I_{3} &= \sum_{t=1}^{T} \int \log p_{\theta}(y_{t} \mid x_{t}) p_{\theta_{k}}(x_{t} \mid y_{1:N}) dx_{t}. \end{split}$$

This leads us to a nonlinear state smoothing problem, which we can solve using sequential Monte Carlo (here, **particle smoothers**).



Using particle filters and particle smoothers we straightforwardly obtain the following approximations

$$p_{\theta_k}(x_1 \mid y_{1:T}) \approx \widehat{p}_{\theta_k}^N(x_1 \mid y_{1:T}) = \sum_{i=1}^N w_{1|T}^i \delta_{x_1^i}(x_1),$$

$$p_{\theta_k}(x_{t:t+1} \mid y_{1:T}) \approx \widehat{p}_{\theta_k}^N(x_{t:t+1} \mid y_{1:T}) = \sum_{i=1}^N w_{t|T}^i \delta_{x_{t:t+1}^i}(x_{t:t+1}).$$

The particle smoother employed is the so called forward filtering backward simulation (FFBSi) particle smoother derived by

R. Douc, A. Garivier, E. Moulines, and J. Olsson. Sequential Monte Carlo smoothing for general state space hidden Markov models. *Annals of Applied Probability*, 21(6):2109 2145, 2011.

Thomas B. Schön, *Learning nonlinear dynamical models using computational methods* Seminar at the University of Newcastle, Newcastle, Australia, October 12, 2012.

1



Inserting the above approximations into the integrals yields the approximation we are looking for,

$$\begin{split} \widehat{I}_{1} &= \int \log p_{\theta}(x_{1}) \sum_{i=1}^{N} w_{1|T}^{i} \delta_{x_{1}^{i}}(x_{1}) dx_{1} \\ &= \sum_{i=1}^{N} w_{1|T}^{i} \log p_{\theta}(x_{1}^{i}), \\ \widehat{I}_{3} &= \sum_{t=1}^{T} \int \log p_{\theta}(y_{t} \mid x_{t}) \sum_{i=1}^{N} w_{t|T}^{i} \delta_{x_{t}^{i}}(x_{t}) dx_{t} \\ &= \sum_{t=1}^{T} \sum_{i=1}^{N} w_{t|T}^{i} \log p_{\theta}(y_{t} \mid x_{t}^{i}), \end{split}$$

and similar for I_2 .

Thomas B. Schön, *Learning nonlinear dynamical models using computational methods* Seminar at the University of Newcastle, Newcastle, Australia, October 12, 2012.



16(36)

Algorithm 2 EM for nonlinear system identification

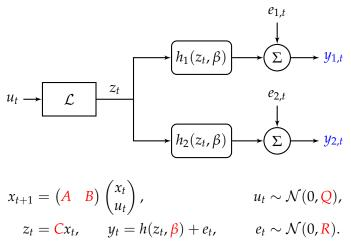
- 1. **Initialise:** Set i = 1 and choose an initial θ^1 .
- 2. While not converged do:
 - (a) Expectation (E) step: Run a FFBS PS and compute

$$\widehat{\mathcal{Q}}(\theta, \theta^i) = \widehat{I}_1(\theta, \theta^i) + \widehat{I}_2(\theta, \theta^i) + \widehat{I}_3(\theta, \theta^i)$$

(b) Maximization (M) step: Compute θⁱ⁺¹ = arg max Q
 ^(θ)(θ, θⁱ) using an off-the-shelf numerical optimisation algorithm.
(c) i ← i + 1



Example – blind Wiener learning (I/III)



Learning problem: Find \mathcal{L} and β , r_1 , r_2 based on $\{y_{1,1:T}, y_{2,1:T}\}$.

Thomas B. Schön, *Learning nonlinear dynamical models using computational methods* Seminar at the University of Newcastle, Newcastle, Australia, October 12, 2012.

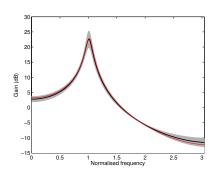


Example – blind Wiener learning (II/III)

- Second order LGSS model with complex poles.
- Employ the EM-PS with N = 100 particles.
- EM-PS was terminated after 100 iterations.
- Results obtained using T = 1000 samples.
- The plots are based on 100 realisations of data.
- Nonlinearities (dead zone and saturation) shown on next slide.



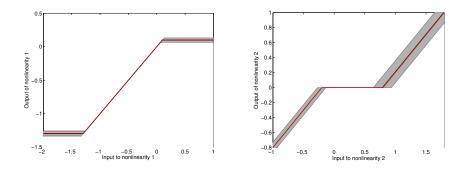
18(36)



Bode plot of estimated mean (black), true system (red) and the result for all

100 realisations (gray).

Example – blind Wiener learning (III/III)



Estimated mean (black), true static nonlinearity (red) and the result for all 100 realisations (gray).

Thomas B. Schön, *Learning nonlinear dynamical models using computational methods* Seminar at the University of Newcastle, Newcastle, Australia, October 12, 2012.



Consider a Bayesian SSM

$$\begin{aligned} x_{t+1} \mid x_t \sim f_{\theta,t}(x_{t+1} \mid x_t, u_t), \\ y_t \mid x_t \sim h_{\theta,t}(y_t \mid x_t, u_t), \\ x_1 \sim \mu_{\theta}(x_1), \\ \theta \sim p(\theta). \end{aligned}$$

We observe $D_T \triangleq \{u_{1:T}, y_{1:T}\}.$

Goal: Compute the posterior $p(\theta, x_{1:T} \mid D_T)$.

Thomas B. Schön, *Learning nonlinear dynamical models using computational methods* Seminar at the University of Newcastle, Newcastle, Australia, October 12, 2012.



Markov chain Monte Carlo (MCMC) methods allows us to generate samples from an arbitrary target distribution by simulating a Markov chain.

Gibbs sampling for SSMs amounts to iterating

- Draw $\theta[m] \sim p(\theta \mid x_{1:T}[m-1], D_T)$,
- Draw $x_{1:T}[m] \sim p(x_{1:T} \mid \theta[m], D_T)$.

The result is a Markov chain

$$\{\theta[m], x_{1:T}[m]\}_{m\geq 1}$$

with $p(\theta, x_{1:T} \mid D_T)$ as its stationary distribution!

Thomas B. Schön, *Learning nonlinear dynamical models using computational methods* Seminar at the University of Newcastle, Newcastle, Australia, October 12, 2012.



Whenever you are working on an algorithm for nonlinear systems, **always** make sure that it solves the simple LGSS systems first!

Consider a fully parameterised LGSS model ($\theta \triangleq \{\Gamma, \Pi\}$).

$$\begin{pmatrix} x_{t+1} \\ y_t \end{pmatrix} \mid x_t \sim \mathcal{N}\left(\begin{pmatrix} x_{t+1} \\ y_t \end{pmatrix} \mid \underbrace{\begin{pmatrix} A & B \\ C & D \end{pmatrix}}_{\Gamma} \begin{pmatrix} x_t \\ u_t \end{pmatrix}, \underbrace{\begin{pmatrix} Q & S \\ S^{\mathsf{T}} & R \end{pmatrix}}_{\Pi} \right).$$

The posterior distribution $p(\theta \mid D_T)$ is computed using Gibbs sampling,

- Draw $\theta[m] \sim p(\theta \mid x_{1:T}[m-1], D_T)$,
- Draw $x_{1:T}[m] \sim p(x_{1:T} \mid \theta[m], D_T)$.

Adrian Wills, Thomas B. Schön, Fredrik Lindsten and Brett Ninness, **Estimation of Linear Systems using a Gibbs Sampler**, *Proceedings of the 16th IFAC Symposium on System Identification (SYSID)*, Brussels, Belgium, July 2012.

Thomas B. Schön, *Learning nonlinear dynamical models using computational methods* Seminar at the University of Newcastle, Newcastle, Australia, October 12, 2012.



What would a Gibbs sampler for a general nonlinear/non-Gaussian SSM look like?

- Draw $\theta[m] \sim p(\theta \mid x_{1:T}[m-1], D_T)$,
- Draw $x_{1:T}[m] \sim p(x_{1:T} \mid \theta[m], D_T)$.

Problem: $p(x_{1:T} | \theta, D_T)$ is not available!!

Idea: Approximate $p(x_{1:T} | \theta, D_T)$ using a particle smoother (PS).

Solution: Careful and clever analysis of how to combine MCMC and PF/PS resulted in the PMCMC family of algorithms.

Thomas B. Schön, *Learning nonlinear dynamical models using computational methods* Seminar at the University of Newcastle, Newcastle, Australia, October 12, 2012.



Facts about Particle Markov Chain Monte Carlo (PMCMC) samplers:

- Provides a systematic and provably correct combination of PF/PS and MCMC.
- Standard MCMC samplers on non-standard spaces.
- · Constitutes a family of Bayesian inference methods, including
 - Particle Independent Metropolis Hastings (PIMH)
 - Particle Marginal Metropolis Hastings (PMMH)
 - Particle Gibbs (PG)

Christophe Andrieu, Arnaud Doucet and Roman Holenstein, Particle Markov chain Monte Carlo methods, Journal of the Royal Statistical Society: Series B, 72:269-342, 2010.

Thomas B. Schön, *Learning nonlinear dynamical models using computational methods* Seminar at the University of Newcastle, Newcastle, Australia, October 12, 2012.



PG-BS sampler targeting $p(\theta, x_{1:T} \mid D_T)$.

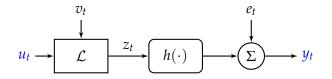
- Conditional Particle filter and backwards simulation
 - Run a conditional PF, targeting $p(x_{1:T} \mid \theta, D_T)$;
 - Run a backward simulator to sample $x_{1:T}^{\star}$;
- Draw $\theta^{\star} \sim p(\theta \mid x_{1:T'}^{\star} D_T)$.

Powerful and important properties of PG-BS: Provably convergent for any $N \ge 2$ particles and it works in practice!





Reminder – semiparametric Wiener model



LGSS and a static nonlinearity:

$$\begin{aligned} x_{t+1} &= \underbrace{(A \quad B)}_{\Gamma} \begin{pmatrix} x_t \\ u_t \end{pmatrix} + v_t, \qquad v_t \sim \mathcal{N}(0, \mathbf{Q}), \\ z_t &= \mathbf{C} x_t. \\ y_t &= \mathbf{h}(z_t) + e_t, \qquad e_t \sim \mathcal{N}(0, \mathbf{R}). \end{aligned}$$

Thomas B. Schön, *Learning nonlinear dynamical models using computational methods* Seminar at the University of Newcastle, Newcastle, Australia, October 12, 2012.



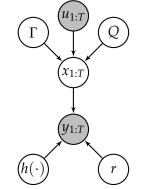
First step towards a fully data driven model (the order of the LGSS model is still assumed known).

Parameters: $\theta = \{\Gamma, Q, r, h(\cdot)\}.$

Bayesian model specified by priors:

- Conjugate priors for $\Gamma = [A B], Q$ and r,
 - $p(\Gamma, Q) = Matrix-normal inverse-Wishart$
 - p(r) =inverse-Wishart
- Gaussian process prior on $h(\cdot)$,

$$h(\cdot) \sim \mathcal{GP}(z, k(z, z')).$$



Thomas B. Schön, *Learning nonlinear dynamical models using computational methods* Seminar at the University of Newcastle, Newcastle, Australia, October 12, 2012.



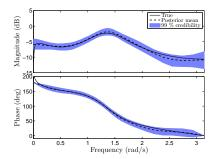
Gibbs sampler targeting $p(\theta, x_{1:T} \mid D_T)$.

- Conditional Particle filter and backwards simulation
 - Run a conditional PF, targeting $p(x_{1:T} \mid \theta, D_T)$;
 - Run a backward simulator to sample $x_{1:T}^{\star}$;
- Draw $\{\Gamma^{\star}, Q^{\star}, r^{\star}\} \sim p(\Gamma, Q, r \mid h, x_{1:T}^{\star}, D_T);$
- Draw $h^{\star} \sim p(h \mid r^{\star}, x^{\star}_{1:T}, D_T)$.



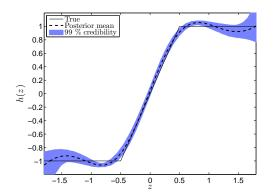
Example – known model order (I/II)

- Bayesian semiparametric model with conjugate prior (MNIW).
- 6th order LGSS model and a saturation.
- Using T = 1000 measurements.
- Employ the PG-BS sampler with N = 15 particles.
- Run 15000 MCMC iterations, discard 5000 as burn-in.



True Bode diagram of the linear system (black), estimated Bode diagram (dashed black) and 99% credibility interval (blue).





True static nonlinearity (black), estimated posterior mean (dashed black) and 99% credibility interval (blue).



Everything is learned from the data, by introducing the possibility to switch specific model components on and off.

Parameters: $\theta = \{\Gamma, Q, \overline{\delta}, r, h(\cdot)\}.$

Bayesian model specified by priors

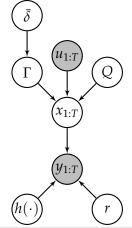
• Sparseness prior (ARD) on $\Gamma = [A B]$,

•
$$p(\Gamma \mid \overline{\delta}) = \prod_{j=1}^{n_x+n_u} \mathcal{N}(\gamma_j \mid 0, \delta_j^{-1} I_{n_x+n_u})$$

•
$$\bar{\delta} = \{\delta_j\}_{j=1}^{n_x+n_u}, \quad p(\delta_j) = \operatorname{Gam}(\delta_j; a, b)$$

- Inverse-Wishart prior on Q and r
- Gaussian process prior on $h(\cdot)$,

$$h(\cdot) \sim \mathcal{GP}(z, k(z, z')).$$



Thomas B. Schön, *Learning nonlinear dynamical models using computational methods* Seminar at the University of Newcastle, Newcastle, Australia, October 12, 2012. AUTOMATIC CONTROL REGLERTEKNIK LINKÖPINGS UNIVERSITET



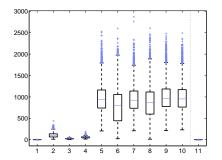
Gibbs sampler targeting $p(\theta, x_{1:T} \mid D_T)$.

- Conditional Particle filter and backwards simulation
 - Run a conditional PF, targeting $p(x_{1:T} | \theta, D_T)$;
 - Run a backward simulator to sample $x_{1:T}^{\star}$;
- Draw $\{\Gamma^{\star}, \bar{\delta}^{\star}, Q^{\star}, r^{\star}\} \sim p(\Gamma, \bar{\delta}, Q, r \mid h, x_{1:T}^{\star}, D_T);$
- Draw $h^{\star} \sim p(h \mid r^{\star}, x^{\star}_{1:T}, D_T)$.



Data driven learning (I/II)

- Bayesian semiparametric model with ARD prior.
- 4th order LGSS model.
- Using T = 1000 measurements.
- Employ the PG-BS sampler with N = 15 particles.
- Run 15000 MCMC iterations, discard 5000 as burn-in.

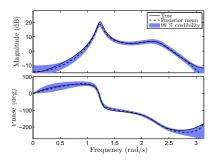


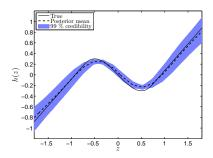
ARD precision parameters $\delta_j = 1, \dots, 11$. The rightmost box plot corresponds to the input signal.



Data driven learning (II/II)

Show movie





Bode diagram of the 4th-order linear system. Estimated mean, true system and 99% credibility intervals (blue).

Estimated mean (thick black), 99% credibility intervals (blue) and the true static nonlinearity (non-monotonic) (black).

Thomas B. Schön, *Learning nonlinear dynamical models using computational methods* Seminar at the University of Newcastle, Newcastle, Australia, October 12, 2012. AUTOMATIC CONTROL REGLERTEKNIK LINKÖPINGS UNIVERSITET



Conclusions

- Maximum likelihood learning:
 - EM combined with a particle smoother
- Bayes modeling and learning:
 - PMCMC = combination of MCMC and PF/PS
 - PMCMC is systematic and provably correct
- Solved various Wiener identification problems for illustration.
- Much interesting research remains to be done!!

Should you be interested in the details, I am offering a PhD course on this topic at the University of Sydney next week. **Welcome!**

users.isy.liu.se/rt/schon/course_CIDSusyd.html



• Maximum Likelihood approach (EM-PS)

Thomas B. Schön, Adrian Wills and Brett Ninness. System Identification of Nonlinear State-Space Models. Automatica, 47(1):39-49, January 2011.

Adrian Wills, Thomas B. Schön, Lennart Ljung and Brett Ninness. Identification of Hammerstein-Wiener Models. *Automatica*, 2012. (Accepted for publication)

MATLAB code is available from www.control.isy.liu.se/~schon/ressoftware.html

Bayesian approach (PG-BS)

Fredrik Lindsten, Thomas B. Schön and Michael I. Jordan. Data driven Wiener system identification. *Automatica*, 2012 (in revision).

Fredrik Lindsten, Thomas B. Schön and Michael I. Jordan. A semiparametric Bayesian approach to Wiener system identification. Proceedings of the 16th IFAC Symposium on System Identification (SYSID), Brussels, Beigium, July 2012.

Christophe Andrieu, Arnaud Doucet and Roman Holenstein, Particle Markov chain Monte Carlo methods, Journal of the Royal Statistical Society: Series B, 72:269-342, 2010.

Fredrik Lindsten, Michael I. Jordan and Thomas B. Schön, **Ancestral Sampling for Particle Gibbs**, *Proceedings of Neural Information Processing Systems (NIPS)*, Lake Tahoe, NV, US, December, 2012. (Accepted for publication)

MATLAB code is available from www.control.isy.liu.se/~lindsten/code.html

